
# **KOHLER DIESEL KDI** 55 – 105 kW | 75 – 141 hp



# **INNOVATIONS AND BENEFITS**

### THE LOWEST FUEL CONSUMPTION **IN ITS CLASS**

The new KDI 3404 offers 10% lower fuel consumption than all competitors in its class. So how did we do it? We used an advanced injection system (2000 bar Common Rail, electronically controlled EGR valve, four valves per cylinder).

### **GREATER PRODUCTIVITY**

The new KDI 3404 has the highest torque and power figures in its class, delivering the same performance as larger displacement engines. High torque at low rpms allows for maximum productivity and provides immediate response even at low engine speeds. The result is up to 15% better productivity than other engines in its class with the same level of emissions.

### **FLEXIBILITY OF APPLICATIONS**

In response to increasing demand for hydraulic devices on industrial machinery, the KDI 3404 has two side auxiliary power take offs and one in the front to provide maximum flexibility and compact installation for hydraulic pumps of varying displacements.

### **COMPACT DESIGN**

The KDI 3404 is the most compact engine in its category. This allows manufacturers to design machines with smaller engine compartments, aiding driver visibility and increasing both safety and productivity.

### **RELIABILITY AND SAFETY**

Be unstoppable with KDI 3404. The work cycle is never interrupted by regeneration, resulting in a significant increase in productivity.

### **FUN TO DRIVE**

The KDI 3404 responds instantly to variations in load thanks to the turbocharger's perfect integration with the engine, as well as the electronic performance management.

The high levels of torque available at low rpms allow the engine to work effectively - even in the most demanding conditions.

### LONGER MAINTENANCE INTERVALS

Thanks to its clean combustion the KDI 3404 doesn't need an oil change until 500 hours and above of use. The exclusive cylinder smoothing performed by next-generation machinery and the innovative design of the cylinder segments reduce friction, reducing oil consumption.

### **BEST-IN-CLASS COMFORT**

In terms of low noise, low vibration and high visibility, the KDI 3404 is the benchmark engine in its category. The special crankcase-bedplate architecture and the balancer shafts reduce noise and vibration; the compact aftertreatment grants excellent visibility to provide best-in-class comfort.

## **KOHLER Flex** THE INTEGRATED SUITE OF ENGINE SYSTEMS

KOHLER Flex is the range of solutions for emission control that Kohler has designed to enable each configuration of the engines of the KDI platform to comply with all emissions standards and regulations, worldwide.

At the heart of KOHLER Flex there is the clean combustion of KDI engines that enables the adoption of a compact DPF to meet the more stringent emission standard.

KOHLER Flex combines the clean in-cylinder combustion of KDI engines, made possible by state-of-the-art High Pressure Common Rail (2000 bar), 4 Valves head, Turbocharger, cooled-EGR, and the most compact aftertreatment devices (DOC, DPF and SCR) to comply with all emission requirements. Each combination of KOHLER Flex has been designed in line with the all-in-one philosophy, with the objective of minimize change for OEMs while installing and fitting into existing packages. These systems are efficient and reliable and can be deployed in many combinations to achieve effective emissions solutions for the different markets.

		KOHLER Flex solutions									
		EA	EB	E4	E5	U3	U4	C3	C4	U4	NE
		EUROPE			NORTH AMERICA & CANADA		CHINA		KOREA	LESS REGULATED COUNTRIES	
	EMISSION STANDARD	STAGE 3A	STAGE 3B	STAGE IV	STAGE V*	TIER 3	TIER 4 FINAL/ CARB	CHINA 3	CHINA 4#	TIER 4 FINAL/ CARB	
<56kW	MECHANICAL INJECTION	•									•
	HIGH-PRESSURE COMMON RAIL		•		•	•	•	•	•	•	(•***)
	C-EGR		•		•	(•***)	•	(•**)	•	•	
	DOC		•		•		•		•	•	
	DPF				•		(•**)		•	(•**)	
>56kW	HIGH-PRESSURE COMMON RAIL			•	•	•	•	•	•	•	(•***)
	C-EGR			•		•	•	•	•	•	
	DOC			•	•		•		•	•	
	DPF				•		(•**)		•	(•**)	
	SCR			•	•		•			•	

\* Introduction date: January 2019 (19-56kW), January 2020 (56-130kW)

\*\* on demand on selected model

\*\*\* with limitation on max sulfur content in fuel

# Indicative only. China 4 emissions limits under definition

## **TURBO COMMON RAIL ENGINES**

### **STANDARD EQUIPMENT**

Intake manifold Exhaust manifold Horizontal exhaust flange Lateral oil fill provision 3.2 kW electric starter 90A alternator SAE 3 (11" 1/2) Cabin heating provision Engine mounted oil filter Fuel filter with water sensor Environmentally friendly oil filter ECU Oil sump capacity 15.6 L



## **ACCESSORIES ON DEMAND**

Heavy Duty air cleaner Downward exhaust flange Hydraulic pump provision on 3rd and 4th PTO 120A & 145A alternator High fan configuration

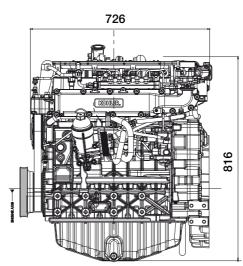
	Balancer shafts
ge	Rotate Turbo
n	375 Nm Power take-off front PTO
	Structural oil sump and bell housing

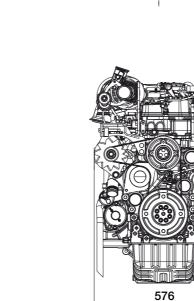
## **KDI 3404 P < 56 kW**

6

### DATA

Dimensions (mm)

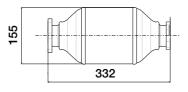




o the lar		
	KOHLER	
	10	22

Quick specifications	KDI-TCL 3404U4/22	KDI-TCN 3404E5/22	KDI-TC1 3404E5/22
CYLINDERS / FIE	4 / Turbo Common Rail	4 / Turbo Common Rail	4 / Turbo Common Rail
MAX POWER kW (hp)@rpm	55.4 (74) @ 2200	55.4 (74) @ 2200	55.4 (74) @ 2200
MAX TORQUE Nm@rpm	375 @ 1400	465 @ 1200	330 @ 1400
EMISSION COMPLIANCE	EU STAGE III B US TIER 4 Final	EU STAGE V US TIER 4 Final	EU STAGE V US TIER 4 Final
KOHLER Flex Emissions Management system	U4 (EGR+DOC)	E5 (EGR+DOC+DPF)	E5 (EGR+DOC+DPF)
AFTERCOOLER	•	•	-



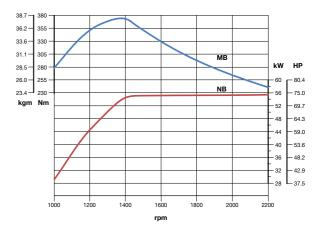


DOC

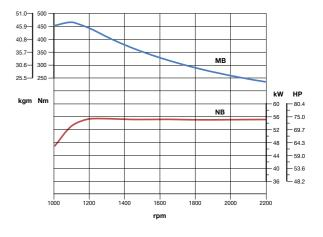
## **PERFORMANCE CURVES**

(IFN-ACCORDING TO ISO 3046 and ISO 14396)

#### KDI-TCL 3404U4/22

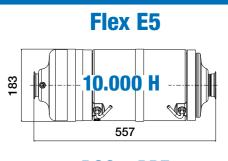






— MB - Torque curve - ISO 3046/1 - IFN 

Power ratings refer to engines equipped with air filter, standard muffler, after running-in period at ambient conditions of +25°C, relative humidity 30% and 1 bar. De-rating depending on applications.

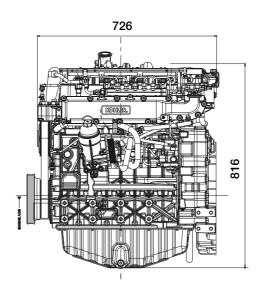


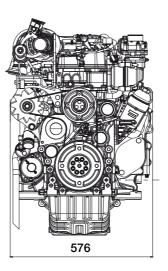
DOC + DPF

## **KDI 3404** P > 56 kW

### DATA

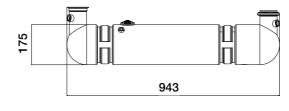
Dimensions (mm)





Quick specifications	KDI-TCW 3404C3/22	KDI-TCV 3404U4/22	KDI-TCP 3404E5/22
CYLINDERS	4 / Turbo Common Rail	4 / Turbo Common Rail	4 / Turbo Common Rail
MAX POWER * kW (hp)@rpm	100 (134) @ 2200	100 (134) @ 2200	105 (141) @ 2200
MAX TORQUE Nm@rpm	500 @ 1400	500 @ 1400	640 @ 1400
EMISSION COMPLIANCE	CHINA 3	EU STAGE IV US TIER 4 Final	EU STAGE V US TIER 4 Final
KOHLER Flex Emissions Management system	C3 (EGR)	U4 (EGR+DOC+SCR)	E5 (DOC+DPF+SCR)
AFTERCOOLER	•	•	•





DOC + SCR

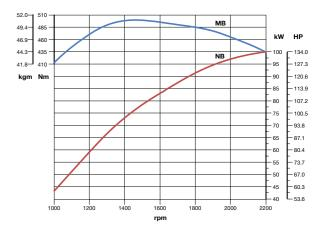




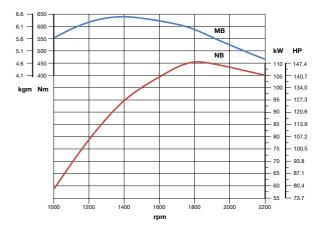
### **PERFORMANCE CURVES**

(IFN-ACCORDING TO ISO 3046 and ISO 14396)

#### KDI-TCW 3404C3/22 - KDI-TCV 3404U4/22



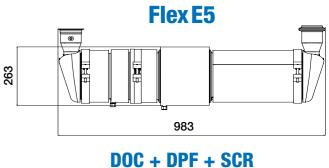
KDI-TCP 3404E5/22



MB - Torque curve - ISO 3046/1 - IFN 

Power ratings refer to engines equipped with air filter, standard muffler, after running-in period at ambient conditions of +25°C, relative humidity 30% and 1 bar. De-rating depending on applications.





## KDI 3404 >56 Kw

Other power settings available

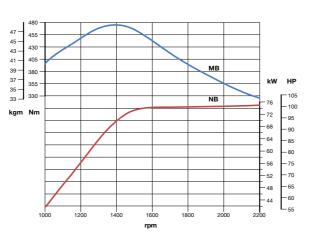
Quick specifications	KDI-TCV 3404U4/22B	KDI-TCP 3404E5/22C
CYLINDERS	4	4
MAX POWER [kW (hp)@rpm] @ 2200	75 (101)*	75 (101)*
MAX TORQUE [Nm@rpm] @1400	475	475
EMISSION COMPLIANCE	EU STAGE IV US TIER 4 Final	EU STAGE V US TIER 4 Final
KOHLER Flex Emissions Management system	U4 (EGR+DOC+SCR)	E5 (EGR+DOC+ DPF+SCR)
AFTERCOOLER	•	•

\* available also at 81 kW / 108 hp and 480 Nm @ 1400 rpm

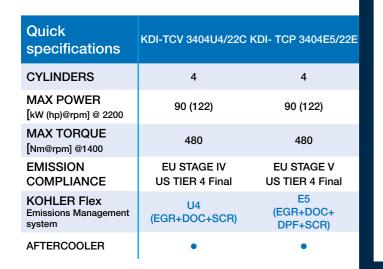


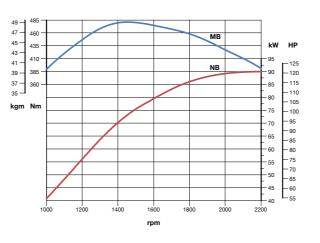
(IFN-ACCORDING TO ISO 3046 and ISO 14396)

#### KDI-TCV 3404U4/22B -KDI-TCP 3404E5/22C



#### KDI-TCV 3404U4/22C - KDI-TCP 3404E5/22E





MB - Torque curve - ISO 3046/1 - IFN 

Power ratings refer to engines equipped with air filter, standard muffler, after running-in period at ambient conditions of  $+25^{\circ}$ C, relative humidity 30% and 1 bar. De-rating depending on applications.

## **TURBO COMMON RAIL ENGINES**

		100	aland?		Carlan a Sign			
Model		KDI 3404 P < 56 kW			KDI 3404 P > 56 kW			
	4 stroke diesel with cylinder in line		•			•		
Engine specs	Liquid cooling		•			•		
	4 valves per cylinder		•			•		
	In crankcase camshaft, gear train driven		•			•		
	Pushrod - rocker arms timing with hydraulic tap- pets		•			•		
	Cast iron crankcase with bed-plate		•			•		
	Cast iron cylinder heads							
	Closed crankcase ventilation system	•			•			
	Cylinder	4			4			
	Bore (mm)	96			96			
	Stroke (mm)	116			116			
Technical	Engine displ (cm <sup>3</sup> )		3359		3359			
features	Injection system		DI		DI			
	Injection Equipment	Turbo higi	n pressure cor	mmon rail	Turbo high pressure common rail			
	Aftercooler	•	•	-				
	Max power (IFN - ISO 3046 and ISO 14396)* [kW(hp)@rpm] @ 2200	55.4 (74)	55.4 (74)	55 (74)	100 (134)	100 (134)	105 (141	
Performance	Max torque (IFN - ISO 3046 and ISO 14396) (Nm@ rpm)	375 @ 1400	465 @ 1200	330 @ 1400	500 @ 1400	500 @ 1400	640 @ 14	
	Low-end torque (Nm@1000 rpm)	278	410	250	412	412	450	
	KOHLER Flex solution	U4	E5	E5	C3	U4	E5	
	EGR	•	•	•	•	•	-	
KOHLER	DOC	•	•	•	•	•	•	
Flex	DPF	-	•	•	-	-	•	
Emissions Management	SCR	-	-	-	-	•	•	
system	Emission compliance	EU STAGE III B US TIER 4 Final	EU STAGE V US TIER 4 Final	EU STAGE V US TIER 4 Final	CHINA 3	EU STAGE IV US TIER 4 Final	EU STAGE US TIER Final	
Fuel	Best point (g/kWh)		205			205		
economy	Max power (g/kWh@2400 rpm)		229		230			
	Unaided (°C)	down to -20				down to -20		
Startability	Aided** (°C) [Manifold grid heater]	below -20				below -20		
	EN 590		•			•		
	No 1 Diesel (US) - ASTM D 975-09 B - Grade 1-D S 15	•			•			
Fuel compatibility	No 2 Diesel (US) - ASTM D 975-09 B - Grade 2-D S 15	•			•			
	Arctic EN 590/ASTM D 975-09 B (No petroleum added)		•		•			
	High Sulfur Fuel < 500 ppm***	-			•			
	Oil/filter change interval std/synthetic (hr)		500-750*			500-750*		
	Valve adjustement	-			-			
Service features	Alternator belt replacement		36 mth			36 mth		
Teatures	Coolant change	24mth			24mth			
	Oil consumption (% fuel)	<0.1			<0.1			
	H×L×W (fan excluded) (mm)	816 x 726 x 576			816 x 726 x 576			
	Weight (kg)	394			394			
Physical	Daily service points - positions	1 side service			1 side service			
characteristics	Ambient operating temps (°C)	-40 to +50			-40 to +50			
	Gradeability-all round (continous) (deg)	40°			40°			
	Gradeability-all round (intermittent-1min) (deg)	45°			45°			
Lubrication	Oil type	SAE 5W30 low SAPS / API CJ-4 / ACEA E6 E7 E9		SAE 5W30 Iow SAPS / API CJ-4 / ACEA E6 E7 E9				
Vibration	Max engine excitation at mounting locations	5g		5g				
		3°PTO	-	4°PTO	3°PTO		4°PTO	
				250	200		250	
Auxiliary PTOs	Max torque (Nm)	200		230				
Auxiliary PTOs (3rd & 4th) (optional)	Max torque (Nm) Drive ratio	1:1.13		1:1	1:1.13		1:1	

\* rated speed

\*\* according to operating conditions

\*\*\* with restrictions





For more information, contact your KOHLER source of supply. Kohler Co. reserves the right to make modifications without prior notice.



 KOHLERPOWER.IT

 Printed in Italy
 ED0035585130
 Rev.04 10/18 Eng
 KOHLER CO.